
# Creative Mathematics Curriculum

# STEM, Literacy and Arts TEXAS Edition K - 8.
























Fully aligned to the Texas Essential Knowledge and Skills for Mathematics



















# TPS Publishing Inc. and Partners



TPS Publishing Inc. has been created and is owned predominantly by experienced teachers, specifically to improve the success of each student.

TPS believe that a strong teacher/parent/student relationship is integral to obtaining the best results by helping students to master the content and skills required by the Texas Essential Knowledge and Skills.



AB Curriculum has a vision to provide access to education for all students, for them to really enjoy learning and to become life long learners.


AB Curriculum help students to access learning through their fun, action based, and fully inclusive crafting and reader activity book materials.



The mission of CeMaST is to stimulate, conduct and support integrative science, technology, engineering and mathematics education activities. CeMaST has been building a national reputation for developing and supporting highly successful STEM activities and education.



Invicta Education has a product range, which takes children from familiar themes into new learning opportunities and experiences. Invicta products encourage students to observe and identify, investigate and collect, record, organize and analyze. Most importantly students are encouraged to take action for themselves.



Archway is a phonetic scheme designed to help people of all ages to read, write and spell. Archway uses games, DVDs, books, cards and exercises to help students develop their language skills.

All major components of the program are available in both print and digital format.

# TPS Publishing Inc. and Partners



Ellison Educational Equipment is the pioneer and global market leader of die cutting products. Ellison take pride in delivering best of class, high quality products to meet the ever-changing demands of both the educational and arts industry.

Now generations of educators are able to tap into and leverage Ellison's award-winning education products and curriculum for their classroom teaching needs.



Musically Aligned is committed to providing valuable instructional resources that improve academic stimulation and achievement through the use of music.

The creators combined their passion for music and learning to create Musically Aligned, a standards-based educational music production and resource company that aligns original songs and materials to state academic standards.



Digital Frog International are an innovative and enthusiastic software company, dedicated to creating high-quality educational, multimedia programs with an ecological focus. Digital Frog International aim to make a difference to the way people view the natural world. The computer-based learning tools encourage a lifelong interest in, and respect for, the world around us. Providing accurate, detailed information in an interesting and engaging way.



Avimba's fantastic software enables the creation of a secure teacher, parent, student circle in which student work can be stored. Using this software all student work can be uploaded into a secure communal network in which teachers and parents can review the work, make comments and keep track of student progress. Students can also learn using the fun and educational Avimba apps.

## Introduction

TPS Publishing Inc. and partners have constructed the 'Creative Mathematics Curriculum with STEM, Literacy and Arts' program with the intent to enhance the Mathematics learning and teaching in schools in your state.

Through adhering to the Texas Essential Knowledge and Skills break outs for Mathematics, the program presents Mathematics as a way of thinking and learning, incorporating literacy skills necessary for academic success in acquiring Mathematics as an academic language.

The program has been built through a collaborative effort by several companies, each of which have expertise in Mathematics instructional design. They share a commitment to activity-based instruction. The diversity of writers and perspectives ensures that the material is inclusive.

We provide three key inquiry based component areas;

- **TPS Publishing Inc.** Traditional lesson plans using manipulatives, provided by Invicta Education, exactly aligned to each TEK.
- STEM project based learning cycles Illinois State University provides wonderful activities, via learning cycles, especially useful as a visual assessment tool and for advanced learners covering a group of TEKS including all Mathematical Process Standards.
- Crafting projects Aligned to each of the K-5 TEKS.TPS with Action Based
  Curriculum provides nasen approved projects which are a by standard
  visual assessment tools, and are inclusive but particularly useful for far below
  grade students, ELL and special education users.

Each set of lesson plans complement each other; together they cover the full criteria of your state requirements and offer a wonderful activity-based learning program with all writers basing content on grade specific literacy materials.

Our team utilize a 'by standard, strand and or learning cycle structure', which engages students in active interaction with the content. This approach is based on the concept that we all learn best by doing, rather than simply listening or watching.

Our Professional Learning Opportunities also utilize the "learn by doing" philosophy and methodology. Participants understand the "how" and the "why" of the pedagogy by experiencing and engaging in Mathematics.




# **Teacher Textbook** - Traditional Lesson Plans





Grade 1





Grade 4



Grade 5

The traditional textbooks provide the building blocks of our program and we provide a Teacher and Student Edition for each grade.

Arranged by grade and by strand, the textbook is organized specifically to empower teachers by building their knowledge and understanding of Mathematics in a way that is comprehensive but does not sacrifice its integrity.

Features of the textbook are:

- Math language
- Time required to teach lesson
- Vocabulary
- Materials required
- Objective
- What students should know already
- Lesson structure with step by step Introduction, Middle, and Summary.

Lesson activity

Grade 3

- Extension activity
- Support for SEN and ELL
- Teacher assessment notes
  - a table to make notes on students attainment
- Student exercises
- Common misconceptions
- In the classroom extensions
- · In the home extensions

#### Texas Essential Knowledge and Skills for Math — Grade 4

metry and measurement

The student applies mathematical process standards to analyze geometric attributes in order to develop generalizations about their properties. The student is expected to: 4b6A: Identify points, lines, line segments, rays, angles, and perpendicular and parallel lines

## Aligning Learning With the Content Standards:

At the end of the section, students will be able to:

- Draw points, lines, line segments, rays, angles (right, acute, obtuse), and perpendicular and parallel lines.
- · Identify these in two-dimensional figures.
- Classify two-dimensional figures (including special triangles, e.g., equilateral, isosceles, scalene, and special quadrilaterals, e.g., rhombus, square, rectangle, parallelogram, trapezoid) based on the presence or absence of parallel or perpendicular lines, or the presence or absence of angles of a specified size.
- Recognize right triangles as a category, and identify right triangles.
- Recognize a line of symmetry for a two-dimensional figure as a line across the figure such that the figure can be folded along the line into matching parts.
- · Identify line-symmetric figures and draw lines of symmetry.

## Math Language:

Students should become increasingly confident in using such terms and phrases as:

Points, lines, line segments, rays, angles (right, acute, obtuse), perpendicular, parallel lines, two-dimensional (2D), triangle, equilateral, isosceles, scalene, quadrilateral, rhombus, square, rectangle, parallelogram, trapezoid, right triangles, symmetry, line of symmetry.

Section 6 — Geometry and measurement

Detailed step-by-step lesson plans are provided for every TEKS, student expectation and each breakout. The TEKS, student expectations and breakouts are printed on every page.

Support is provided for SEN and ELL students within each lesson plan.

The TEKS, student expectations and breakouts are printed clearly at the beginning of each section.

The vocabulary required for the TEKS is included in the Math Language section. For teachers with ELL students this is a key component of the program. In the student textbook one full page is used to display the words. The vocabulary pages are included on the Blackline Master CD Rom. We encourage study of the mathematics vocabulary as homework.

apply knowledge of right angles to identify acute, right, and obtuse triangles
 classify two-dimensional figures based on the presence or absence of parallel or perpendicular lines or the presence of absence of angles of a specified size

- Draw some triangles on the board and have students say which triangle they are and describe the characteristics.
- Draw some polygons on the board and have students use a piece of cardboard to test if any of the angles are greater than a right angle.
- Draw some polygons on the board and have students use a piece of cardboard to test if any of the angles are less than a right angle.

## Activity (20 minutes):

### Pair/Group Activity:

 Have students discuss the plastic, wooden, or cardboard shapes in terms of parallel and perpendicular sides and sizes of angles.
 Ask them to trace a shape and note down as much information as they can about the shape.

#### Individual Activity:

Ask students to work through the exercises in their textbooks.

#### Extension Activity:

Students could make a list of all the different plastic, wooden, or cardboard shapes, drawing around them, identifying them by name, and using a protractor to measure the angles and a ruler to measure the sides.

### Support:

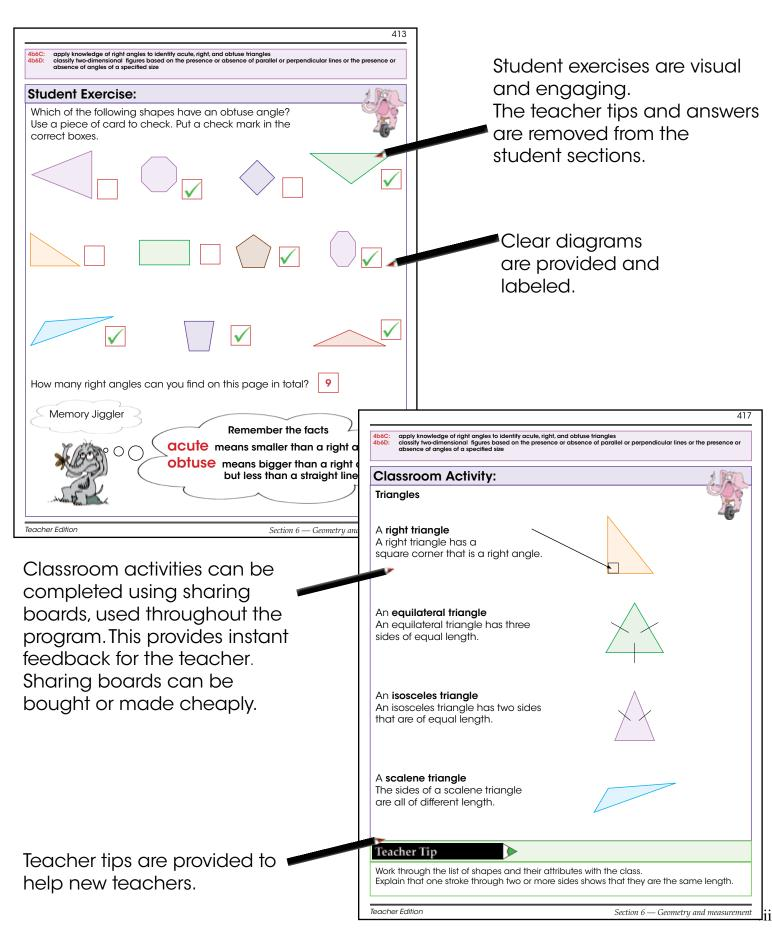
**SEN**: Have students draw a set of parallel and perpendicular lines and annotate them. They can use these notes as reference, along with a folded sheet of paper forming a right angle, to help them identify the attributes of the shapes in the exercise.

**ELL:** Take this opportunity to ensure ELL students have a firm grasp of the names of plane shapes.

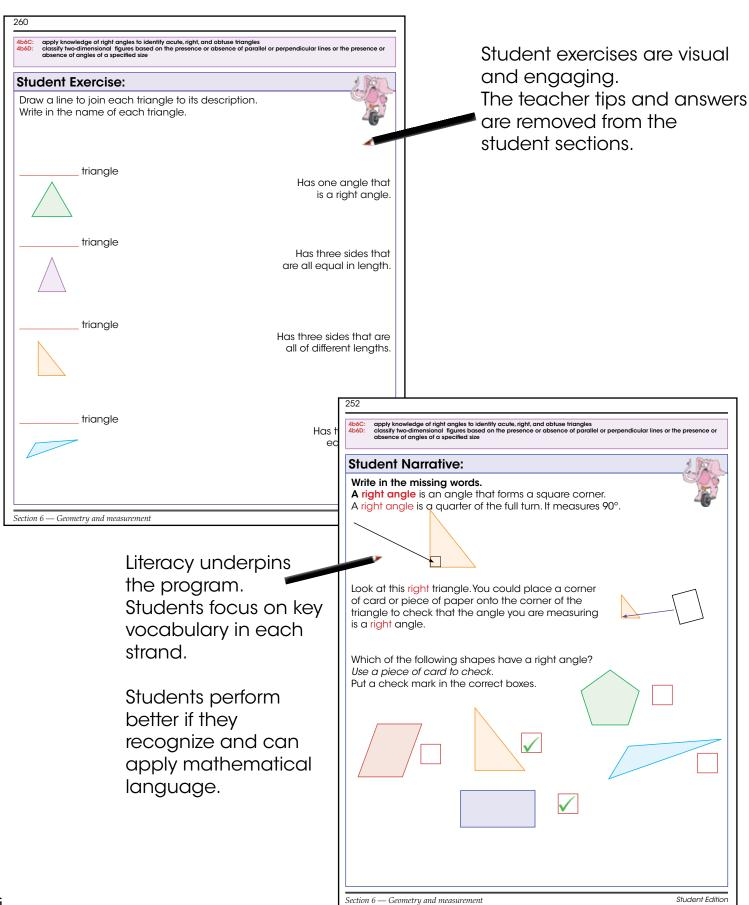
Section 6 — Geometry and measurement

Teacher Edition

# Teacher Textbook -Traditional Lesson Plans



# **Student Textbook** - Traditional Lesson Plans



# Student Textbook -Traditional Lesson Plans

4b3F: evaluate the reasonableness of sums and differences of fractions using benchmark fractions 0,1/4,1/2,3/4, and 1, referring to the same whole 4b3G: represent fractions and decimals to the tenths or hundredths as distances from zero on a number line

## **Common Misconceptions:**

It can be difficult for students to appreciate the relationship between a fraction of something (such as a shape) and a fraction as a number which can be positioned on a number line. Seeing the number 1 on the number line as a quantity with an endpoint marked '1' should make it easier for students to divide the space between 0 and 1 and thus position fractions on the number line.

### In the Classroom:

 With student help, make a large number line from 0 to 1 featuring all the fractions they know. Ask fraction questions with students moving to the relevant position on the number line to answer.



### In the Home:

· Have your child cook with you using cup measures.

These come in  $\frac{1}{3}$  -cup,  $\frac{1}{4}$  -cup, and  $\frac{1}{2}$  -cup sizes and are a useful way to begin to understand the relative size of fractions.

Ask questions such as 'Which is bigger,  $\frac{1}{3}$  a cup or  $\frac{1}{2}$  of a cup?'

Section 3 — Number and operations

A clear glossary helps students to focus on key mathematical terms. Common misconceptions highlight incorrect conclusions which can be made by students and advises ways to avoid these mistakes. In The Classroom provides more math focused activities that can be used throughout the school day.

At the end of each strand an At Home page appears. This page is provided so that families can work together to cover content.

279

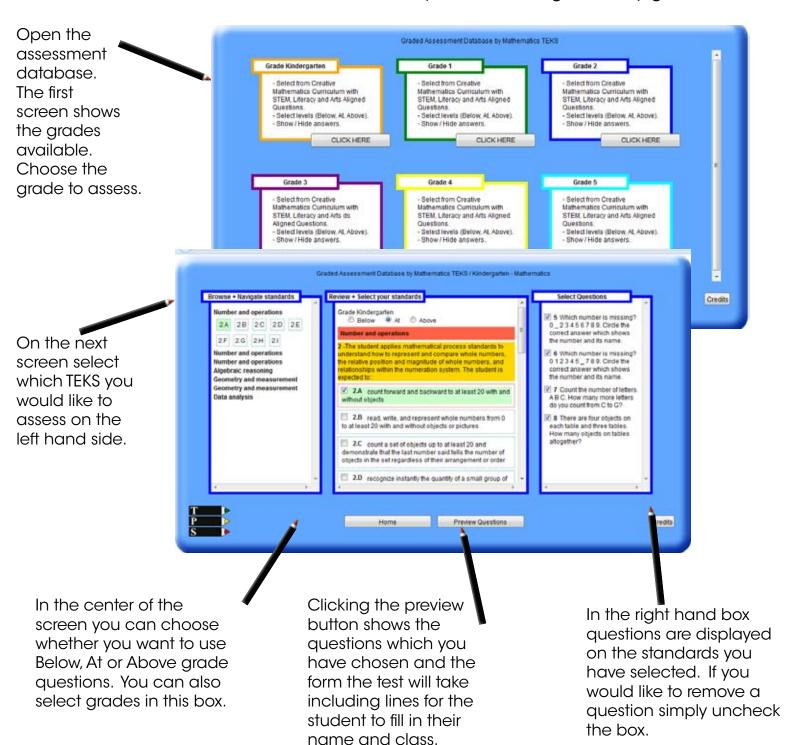
Glossary:		
abacus	A calculation tool, often constructed as a wooden frame with beads sliding on wires.	
addend	A number that is being added.	
addition	Combining two or more numbers to give a total.	
area	The surface area of the boundary. We find area by counting the number of squares needed to cover a flat surface.	
array	A arrangement of objects in columns and rows.	
associative property	Of addition: the grouping of the addends does not change the sum.	
associative property	Of multiplication: the grouping of the factors does not change the product.	
calendar	A system that orders time in days, weeks, months, and years.	
capacity	The amount that a container can hold.	
cardinal numbers	A number that shows quantity rather than order.	
cent sign (¢)	The symbol used after a number to show the value in cents.	
centimeter	A unit of measurement for small objects.	
circle	A closed curve.	
clockwise	Is the direction taken by the hands of the clock.	
commutative property	Changing the order of addends in addition or factors in multiplication, does not change the sum or product.	

Student Edition

l,

## **Assessment Database**

We encourage benchmark and continual assessment of each student by breakout, by student expectation, by TEKS, by grade. Effective and efficient instruction relies on accurate assessment. The Creative Mathematics Curriculum encourages two types of assessment; visual lesson plan activities and quizzes/tests. Visual assessment consists of watching students perform activities, such as found in STEM Project Editions or Arts projects. The Assessment Database houses over 2,200 assessment questions categorized by grade, TEKS,





# Math through Arts Guide

Action Based Curriculum is a British company who has focused its energy on providing excellent materials, which are approved by 'nasen' - nationally approved for all learners, including those with disabilities, ELL and special education needs.

Action Based Curriculum helps students to access learning through their fun action based, and fully inclusive crafting and reader activity book materials.

Each TEK for K - 5 is addressed using a combination of Mathematics, Literacy and Science inquiry based projects with crafting equipment and reader books.


The teacher/writers have created linked personal, social and health education (PSHE) topics to assist teachers in an integrated subject delivery saving much time. Key topics such as **Anti-bullying**, **Family**, **Healthy Me**, **Community**, and **Going Green** can be found within the program. Twenty four topics are included.

The arts activities are excellent visual assessments.

A die cutting machine is used to allow all students to cut perfect shapes.

Each student creates a personalized output.

Most materials are reusable.





19


### Die Cutting Exercise



#### Individual Activity

#### Rufus says:

- Die cut one of the square die shapes using blue paper.
- Complete the statements below.
- Use scissors to cut small squares to represent a right angle
- Die cut the word, "Square" in white paper.
- Glue the title "Square", centered, one inch from the top of your background paper.
- Glue the square die shape two inches below your title.
- Write or die cut the completed statements. Glue the completed statements around the square.
- Glue the small squares onto the larger square to represent right angles.
- Write letters for a key onto the paper by the side of your larger square.



- A square has equal sides.
- Every angle of a square is a equal angle (90°).
- 3. Opposite sides of a square are equal
- 4. A square is a parallelogram.

Teacher Edition Grade 4

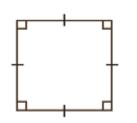
A series of one hour crafting activities aligned exactly to grade appropriate Mathematics and covering elements of Science and ELA content.



Each crafting exercise is specifically linked to a personal, social and health topic as well as specifically covering the Mathematical content.

Role play is included in some of the activities helping to bring the subject alive for all students.

One teacher wrote 'It not only focused children on the outcome of the activity, but helped them produce work to a very high standard that gave great sensory benefits. It was motivational due to the independence it gave them."



KEY

means "right angle"

show equal sides

#### Paired Activit

- Work with a partner and review each other's work.
- Discuss any differences and ask for help from your teacher if you cannot agree on a particular answer.
- Draw a design for the square gold medal lid using red, white and blue.
- Is your shape also a rhombus, and why? Use your isotiles to help you answer.

Answer: Yes, because it has equal sides.

You have acted out being a USA designer group who create sample box designs for medal presentation keepsake boxes. You have reviewed shapes of boxes; rhombus, square, rectangle, parallelogram and trapezoid which designers categorize as being special quadrilaterals. You have highlighted the presence of parallel lines, and different angles included or excluded in shapes. You have categorized triangles as being; equilateral, isosceles, or scalene triangles.

G4.G 2. Teacher Edition Grade 4

## Video Arts Guide

Ellison Inc. are a well known provider of die cutting machine equipment and die shapes.

Ellison Inc. have created, from scratch, a series of lesson plans for teachers to review with or reteach students content of each strand K - 5.

A matching video for the teacher will hugely assist teachers who may be concerned with art. The die cutting machine does all the intricate work, and these communications based lesson plans with videos will greatly aid all struggling students.

Often making models will unravel misconceptions for students.

The low text results in all English Language Learners being able to master the mathematics content through art projects. Ellison Inc. also include ELPS links in each lesson plan to ensure continued vocabulary learning.





Alignment to ELPS standards is referenced within each lesson plan.

## **AVIMBA Families**

AVIMBA is a company who have created a totally secure system within which families can work with their children and other families to provide additional support to mathematics and science learning, K - 5.

Within the system all attempts at tests, sharing of any documents and imports of web based information can be stored. The system permits hierarchy set up so documents can appear for some members and not others.

The system allows review of any saved document.

Within AVIMBA there are three excellent "games" for children who are struggling to learn English, count or use memory for storing data; ABC, 123 and Pairs.


AVIMBA makes communications between teacher, parent and student simple.

As an example, homework might be set using the TPS Interactive worksheet system.

The saved output can be moved and stored in AVIMBA. Within AVIMBA, messaging allows the teacher and parents/guardians to

Teacher Edition Grade 4

discuss student progress.



Student report cards can be imported and stored.

Results of attempts at games within AVIMBA and for any web-based program, which provides an output, can be stored within this excellent system.




G4.G 2

## Interactive Homework System

TPS Publishing Inc. has developed an interactive homework system, which can be accessed through the web. This means that students can complete their assigned homework activities whereever there is an internet connection; no excuse for lost papers anymore!

The interactive homework system provides activities for grades K - 5 Mathematics. Each student expectation and therefore all Texas Essential Knowledge and Skills are covered, with multiple exercises available for each.

Our system will store the students' results as well as how many attempts it took them to reach the correct answer. This is a wonderful system, which will



All results from our interactive homework system can also be imported and stored using the Avimba system. This means that all work or attempts at work can be shared between students, parents and teachers.

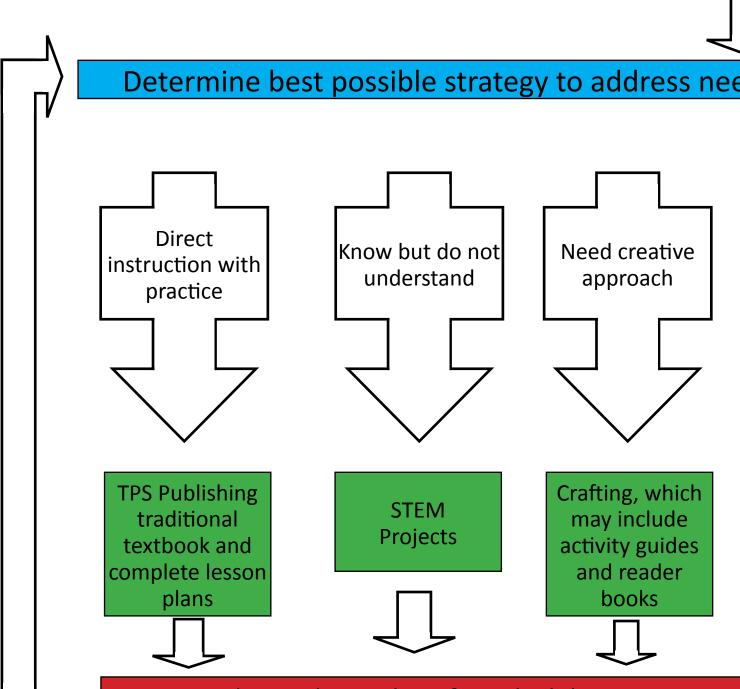


enable parents and teachers to review student work and progress on a regular basis.



# **Beginning**

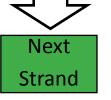
Determine student's initial understanding uses such as STEM or Crafting of



Assess student understanding of Standards by using TPS asse

From data and observations, determine if students are read

All instruction supported by Parent/Teacher Guid Professional Development



## of a strand

sing TPS assessment database, visual assessments r informal assessment strategies. Archway Literacy, Ellison Language eds, individually and/or collectively lessons and difficulties videos. AVIMBA Additional Additional individual help individual help **Assessment Decision** Instruction **Focus** Universal Tutorials, **Access AVIMBA Alternative** lessons


essment database and/or visual assessments such as STEM or Crafting

y to move on to next standard or if more instructional time is needed.

de, Craft Packs and Kits, Invicta Manipulatives, and

## Reader Books

Exciting reader books have been written appropriate for each grade reading ability. In Grades K - 2 the teacher/writers focus on the topic of sport at the Olympics to motivate students to read, write, communicate and exercise. Each book adds to the literacy element of the program engaging students with fun stories. For lower grades the students may read or be read to. Colorful graphics illustrate the books. Within each book are further exercises and links to other PSHE resources.



In Grade 3 the writers have created a fictional family. Each chapter covers a personal, social or health education topic.

Each chapter is linked to a likely family event.

Educational paper craft packs are linked to each chapter. The craft packs act as visual assessment tools.

Grade 4 students return to the Olympic Games.

Geography and social reviews are linked to coverage of Grade 4 mathematics. Students learn about countries outside the U.S.A.

live&learn

Grade 5 students will review 21st Century families. There are many types of family units. Students learn to understand the variances there can be and work together to accept each unit. The reader book is a gentle introduction to the subject and is optional. The Amelia Rose Explores science books include ELPS and Math TEKS too.

Beginning with simple sentences in Kindergarten, the reader books engage students with fun characters and stories. Poetry and drama is incorporated as well as links to the Action Based Curriculum ancillary resources focusing on PSHE subjects such as Anti-bullying and Healthy Eating.

## **Universal Access Reteach Library**

Often teachers are faced with challenging situations in their classrooms; dozens of students, all with diverse needs. How is one teacher to address all of the specific needs? We have many resources which are web based and housed within our Reteach Library.

For example, we have activities which are teacher-led hands on activities covering many of the key concepts for K - 3 mathematics written by an inner city teacher who has a very diverse population of students.

All students are engaged regardless of ability.


No student feels left behind and bored by the lesson.

ELL students are integrated into the lesson and not segregated.

**All students** cover the key topics in the relevant TEKS for the grade's mathematics.

Within this library we also include many literacy with mathematics exercises that can be set for homework, K - 5.

Alternative lessons are provided for ELL, Intensive Level, At-Grade Level, and Advanced Level students.





## **STEM Project Editions**

The STEM Project Edition, for grades K through 5, takes mathematics instruction to a whole new level. Students learn TEKS content by using mathematics in fun projects. They design and build a variety of devices and use mathematics to measure, describe, and predict their operation. STEM projects work well as a visual assessment at the beginning or end of a unit of instruction. They also can be used to tie unrelated concepts together. Mathematical Process Standards are clearly addressed and utilized in every project.

Grade K



CONTRACTOR
AND TO STANKE,
AND TO STA

Grade 2

Creative Mathematics Curriculum with STEM, Literacy and Art

Grade 4







Grade 1

Grade 3


Grade 5

**Explore** 

Describe

Use It

All activities are written in a three-part learning Cycle format that allows students to learn by experiencing the concept, not just hearing about it.



2

#### Lesson objective

 Students can extend their understanding of counting by explaining place value and use it to add and subtract.


#### Preparation

Each student will build their own mini-helicopter. Each helicopter requires the following materials:

- 1 piece of construction paper 12 cm by 16 cm
- 3 small drinking straw approximately 16 cm long
- 2 craft (Popsicle) sticks
- Stapler and 2 staples
- About 10 cm of transparent tape
- Scissors
- Markers
- Small treats that can be purchased at the company store

### **Explore It**

- A master copy of the body (fuselage) of the helicopter is provided. Make copies on construction paper. There should be 10 of one color, 10 of another color, etc. Color coding will be important later.
- 2. Allow students to cut out their helicopter and then fold it in half on the dotted line.



Teacher Project Editio

## **Have No Fear!**

"STEM" is a buzz word. However the University writers have been creating STEM lesson plans for two decades.

The instructions are clear and concise.

Teachers can receive excellent professional development at their school or at the University.

Have no fear, we are here to help you deliver STEM activities.



Kindergarten students learn classification and measurement as they race toy cars by similar groupings.

Second graders design and build custom minichoppers to learn how to add multi-digit numbers.







Fourth grade students learn fractions by designing and building alien insects and making a stop-motion video of them dancing on a stage.


## **Teacher/Parent Guide**

We all know the importance of good cooperation and support from home. TPS represents "Teachers, Parents, Students".

The program's Parent Guide provides information and ideas for how parents can work with the teachers to enhance the education of their child.

The guide has three key sections; Our philosophy for teaching mathematics, the Texas Essential Knowledge and Skills, Literacy and Coaching by TEKS, by grade.


The coaching guide is a great tool to unravel misconceptions and or to make available for substitute teachers.



The literacy worksheets within the Parent Guide are provided on the teacher blackline master.

Parents can be confident that by completing the worksheets they are assisting their children master the mathematics content in each year. At Home activities are also provided in each Student Textbook.

The data can all be stored in AVIMBA.



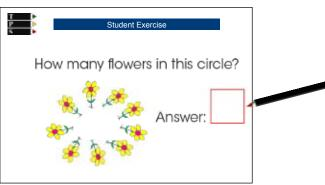


## **Blackline Master**

The usual master sheets are included for your use such as a 100 chart, a number line, shapes, tables. We have added a lotto game. In addition we provide the Student Textbook vocabulary and At Home pages together with the literacy worksheets, which are by TEKS and provide useful homework or further class assessment materials.


# Focus Tutorial and K-5 Workbooks







We provide web based interactive workbooks K-5. Review exercises by standard provide wonderful resources to use before examinations in conjunction with the Assessment Database questions. The workbook can be used in the classroom and/or at home. The product can be purchased in print format.


# Archway



The focused tutorial is a Web based presentation covering Mathematics content in each grade. It is recommended for use for students who really struggle with traditional textbook learning, either due to low English Language skills or other special educational needs. It can also be useful to students with gaps in learning who are At Grade.







Grade K

Grade 1

Grade 2





Workbook

Creative Mathematics Curriculum with STEM, Literacy and Arts
Texas Edition

Grade 3


Grade 4

Grade 5

One of our teacher/writers, Lynda Lunn, has made it her mission to help students to be able to read and to write.

We provide this mini program to assist all of the ELL students in your classes. By using the focus tutorial, Ellison video content, art projects and Archway; ELL students progress more quickly.

# AB Curriculum Activity Guides and Craft Packs



Students really enjoy craft activities, especially when using a die cutting machine. If they are tied directly to required mathematics concepts and reading, even better. Our Activity Guides and Educational Paper Craft Packs provide exciting projects for both teachers and students. Imagine on the first day of a new school year starting with "All about me". In about two hours all students will be communicating and working as a team.

Activity Guide Topics are: I Love My Life, Family, Healthy Me, Baby Science parts 1-4, Community, Enterprise, Magic Math, Word Play, Antibullying, Humans and Other Animals, Life Processes, Going Green, Safety on the Internet, I Love my Pet, Olympic Games, My Family, Transitions Pre school to Elementary, Transitions Elementary to Middle, Stay Safe, Going for Goals, Emotions, Handling Data, Food, Nature, Wild Animals, Transport, Understanding Shape, Farm Animals.



**Educational Paper Craft Packs are:** All About Me, Family Tree, Ancient Egypt, Back to School, Careers, Communication, Down on the Farm, Ecosystems, Knight in Shining Armor, Music, My Home, My Journey, My Planet, Pretty as a Princess, School Days, Solar System, Sports, Transportation, Wheels in Motion, Birthday, Friends, I love my Pet, My Vacation, Sleepover.







# **Invicta Manipulatives**

Invicta has been providing high quality innovative educational products for over 50 years. Their award winning manipulatives are fun to use, very robust and affordable.







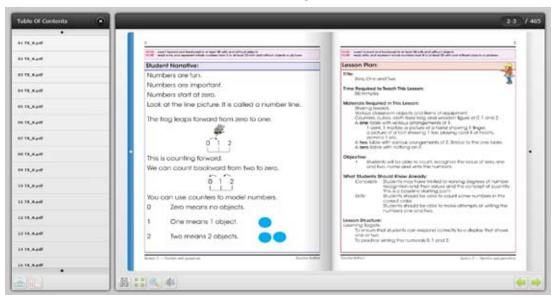
# **Digital Content**

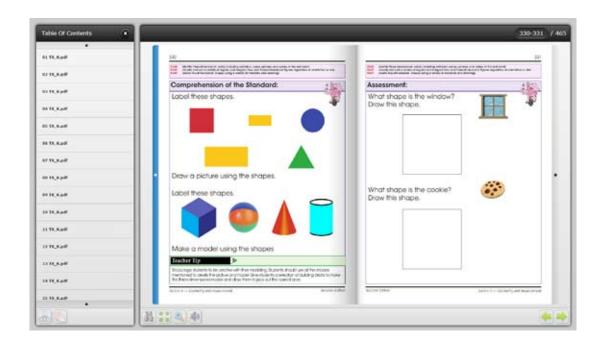
Digital content of all products is accessed from the TPS website.

A license can be purchased by school and or by district and logon details provided for each.

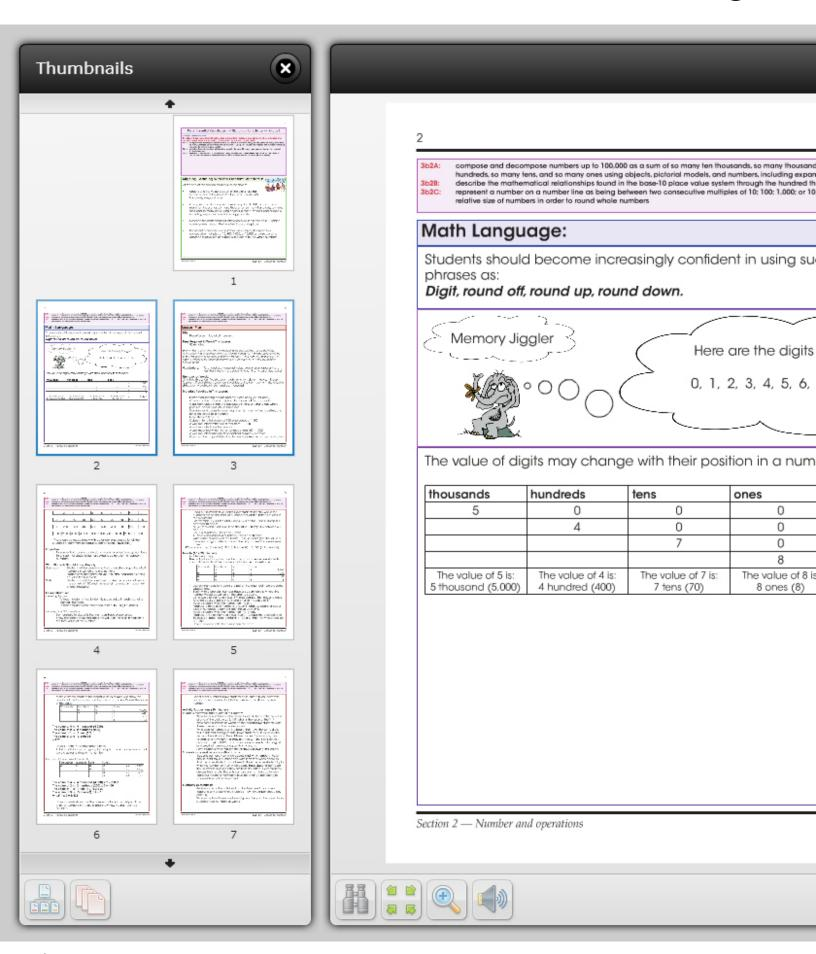
All content can be downloaded, stored and accessed on digital and hand held devices as required.

> To see sample of all digital content within the program go to; http://www.tpspublishing.com/samples/





# **Digital**



## Content

2-3 / 744

3

ls, so many ded notation as appropriate ousands place ,000 and use words to describe

ch terms and



ber.

=	5,000
=	400
=	70
=	8
=	5,478

compose and decompose numbers up to 100,000 as a sum of so many ten thousands, so many thousands, so many hundreds, so many tens, and so many ones using objects, pictorial models, and numbers, including expanded notation as appropriate

describe the mathematical relationships found in the base-10 place value system through the hundred thousands place represent a number on a number line as being between two consecutive multiples of 10: 100: 1,000; or 10,000 and use words to describe relative size of numbers in order to round whole numbers.

## Lesson Plan:

### Title:

3b2A:

Place Value in four-digit numbers.

## Time Required to Teach This Lesson:

50 minutes

(Remember to allow extra time for managing the start and finish of the activities). At the beginning of each lesson and at intervals throughout the year, use ideas at the end of this section to reinforce and review this topic. This lesson and variations of this lesson will need to be repeated to reinforce the concepts within these standards in number sense.

Vocabulary: Ten, hundred, thousand, value, place value, greater than, less than, more than, equal to, counting forward, backward.

## Numbers as Words:

One, two, three, four, five six, seven, eight, nine, ten eleven, twelve, thirteen, fourteen, fifteen, sixteen, seventeen, eighteen, nineteen, twenty, thirty, forty, fifty, sixty, seventy, eighty, ninety, hundred, thousand.

## Materials Required in This Lesson:

Laminated sharing boards and dry erase pens (per student).

(These can be made simply from laminated white cardstock).

Classroom objects that are packaged in tens and hundreds where possible; paper clips, etc. in hundreds.

Counters and cubes for counting, ones, ten ones joined together, and ten x ten joined as a hundred.

Card strips of ten x 10.

Cubes in tens, flat blocks of 100, and cubes of 1,000.

A wall mounted written list of tens from 10 -100.

A wall mounted hundred square.

A wall mounted written list of hundreds from 100 - 1,000.

A wall mounted labeled list of cardinal numbers as words.

Card number strips divided into ten sections marked for demonstration.

Teacher Edition

Teacher Edition

Section 2 — Number and operations



# **Professional Development**

On line information, videos, webinars, and courses

**On Campus** workshops of various lengths and courses

On Site half day, one-three-five-ten day workshops

All Creative Mathematics Curriculum materials are supported by extensive Professional Development opportunities. The educational professionals at the Center for Mathematics, Science, and Technology at Illinois State University have designed and provide all services.

On-line opportunities include information about the products, sample lessons, short videos, webinars, and courses. Workshops can be conducted on site or on campus in Normal, IL. They vary from a half-day to 10 days in length. The shorter workshops provide an overview, the longer sessions allow extensive experience with teaching lessons and assessing student progress. All training consists of actually doing the lessons and projects.

## You will be actively involved.





## How to contact us

Our teacher/writers are happy to discuss your rquestions and quirements:

By Telephone 866-417-9384

By E-mail info@tpspublishing.com

By Mail TPS Publishing Inc.

24307 Magic Mtn Pkwy #62,

Valencia, CA, 91355

By Fax 800-578-5191

See more at www.tpspublishing.com

To review our program please follow this link.

www.tpspublishing.com/math-adoption/texas











All original illustrations, design, layout and text are owned, and published by TPS Publishing Inc. 2013

All rights reserved.

Contact details: www.tpspublishing.com

Copyright © 2013 TPS Publishing Inc.

**1** 2 3 4 5 6 7 8 9 10 14 13 **12** 11 10 09









